UPI ID Creation Process





Changes in SEBI Regulations :

Investors who want to apply for Public issue of NCDs, with an investment amount for a minimum amount of Rs.10,000 up to Rs.5,00,000/- have an option of UPI id to block the funds through the UPI mechanism.

There are two options to block the fund through the UPI mechanism;

- a. Through physical application: Mention UPI id in the application form and submit for process
- **b.** Through Online banking /BSE Direct.

NOW LET US GO THROUGH STEP BY STEP PROCESS OF HOW TO CREATE UPI ID FOR THE CUSTOMER AND HOW TO REGISTER WITH THE BSE DIRECT APP AND APPLY FOR NCDS THROUGH ONLINE WITH UPI ID.

Ф

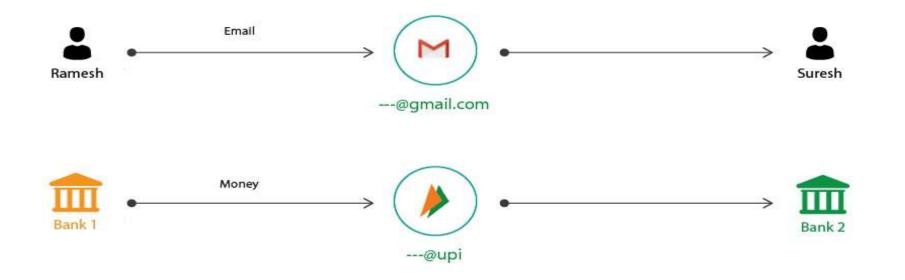
- What is UPI (United Payments Interface)?
- What is VPA (Virtual Payment Address) ?
- Requirements for enabling UPI App
- Categories of UPI Apps
- How to download, install and use various categories of UPI Apps
- You Tube videos on how to download and create UPI Id on bank Apps and UPI Apps.



- > UPI stands for **Unified Payments Interface**.
- It is a simple, secure and convenient "interface" to send or receive money in realtime using smart phones.
- It offers inter-bank transfers between any two bank accounts i.e. sending or receiving money among banks in India.

Ф

- VPA or 'Virtual Payment Address' is a unique ID created through UPI enabled Apps like BHIM app, Google Pay app, Bank apps, etc.
- Just as an email goes from one person to another using his email address, money goes from one bank account to another using his VPA. There is no need for his bank account number or IFSC.



ψ

- Any bank provided UPI App for Android or Apple mobiles to be downloaded from Play Store (Android) or App store (Apple)
- Smart phone to download UPI App
- Account with Bank having UPI facilities
- Mobile number registered for above Bank Account
- Active Debit card for above Bank Account to set up UPI PIN

UPI Apps available in different Categories



HOW TO CREATE UPI ID THORUGH BHIM APP?

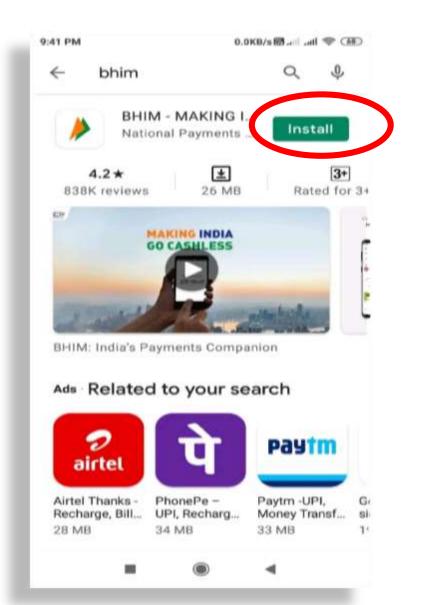



Let us Begin

Sakthi Finance Since 1955



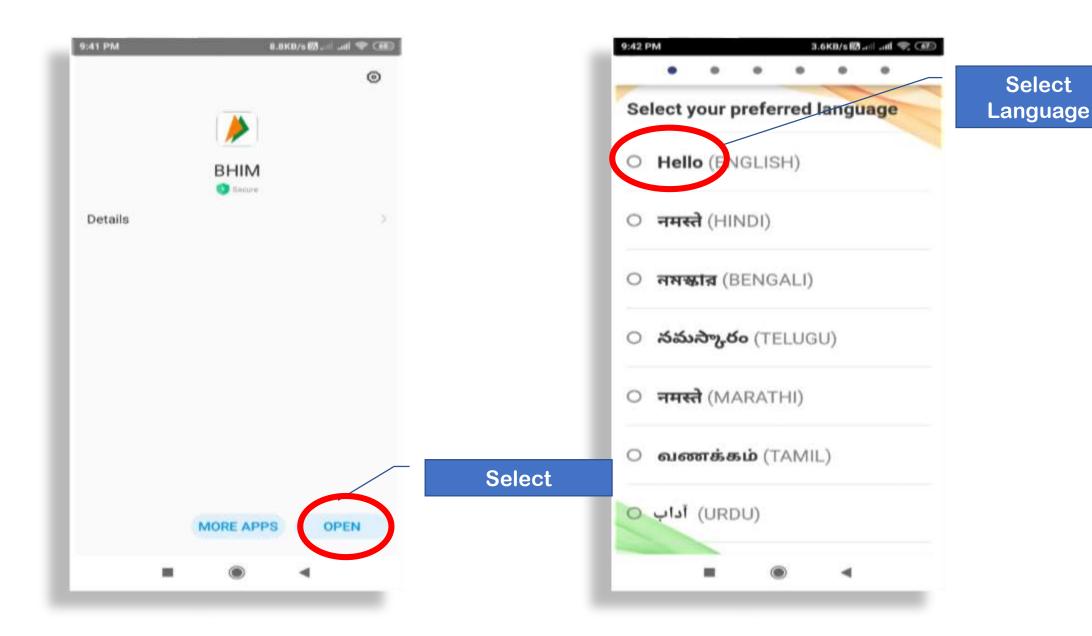
<u>1. Go to Play Store and Install</u>



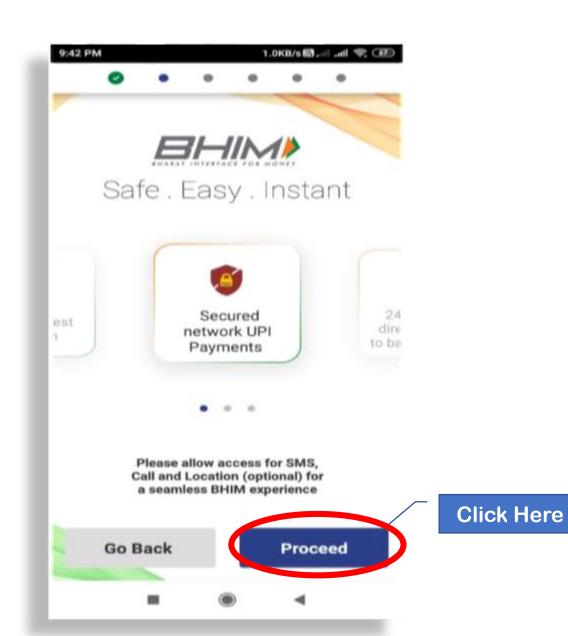


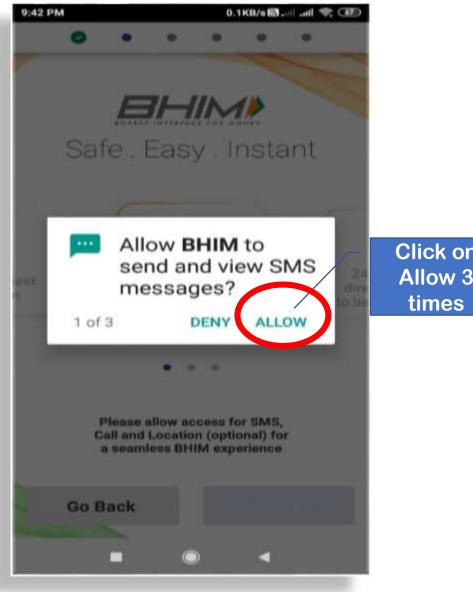


Select

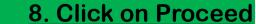




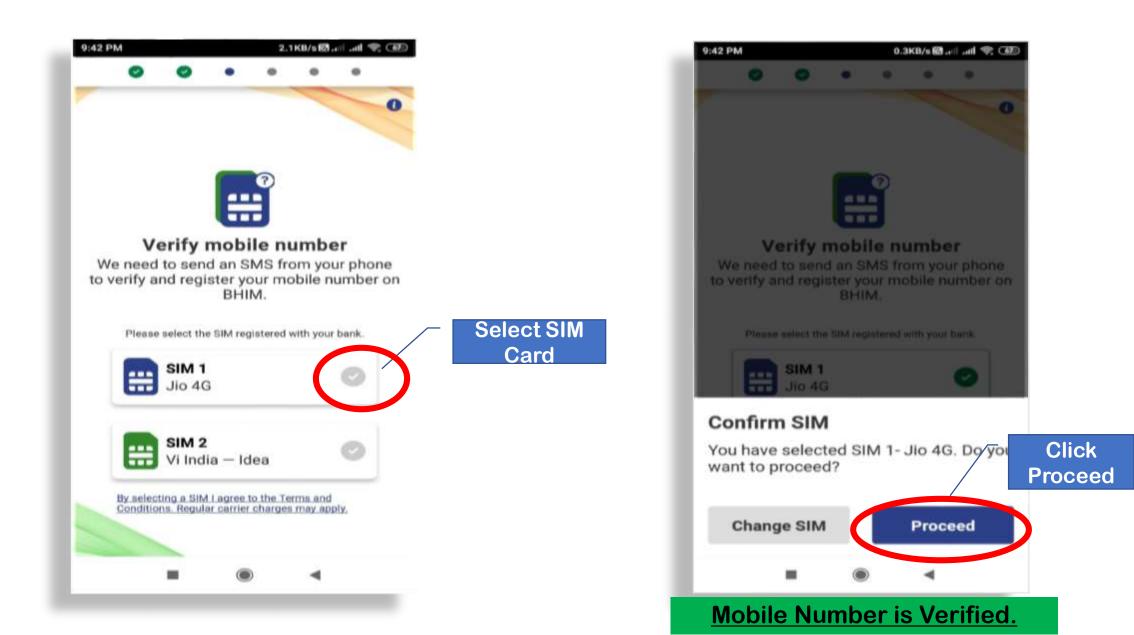




Click on Allow 3

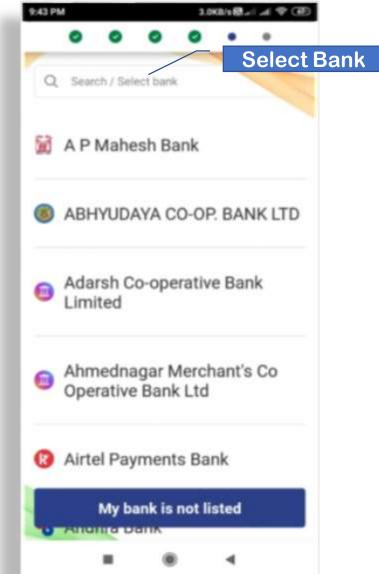






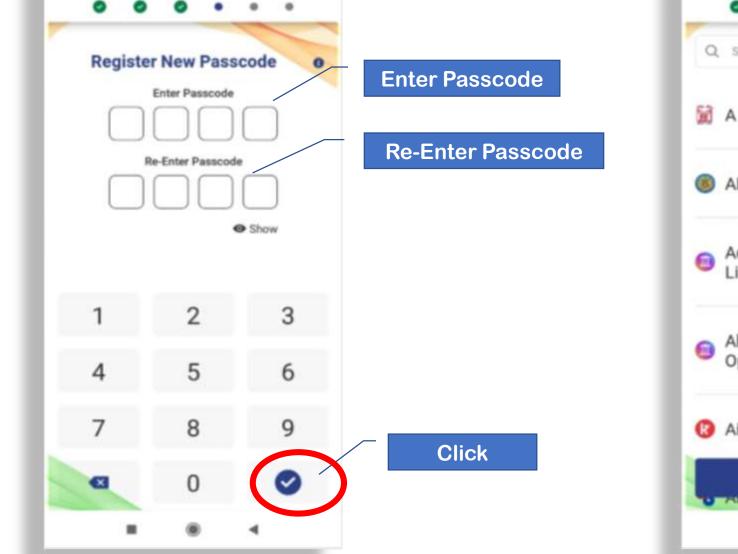
9. Create & Enter Passcode; Re-enter. Click on blue tick.

9:43 PM



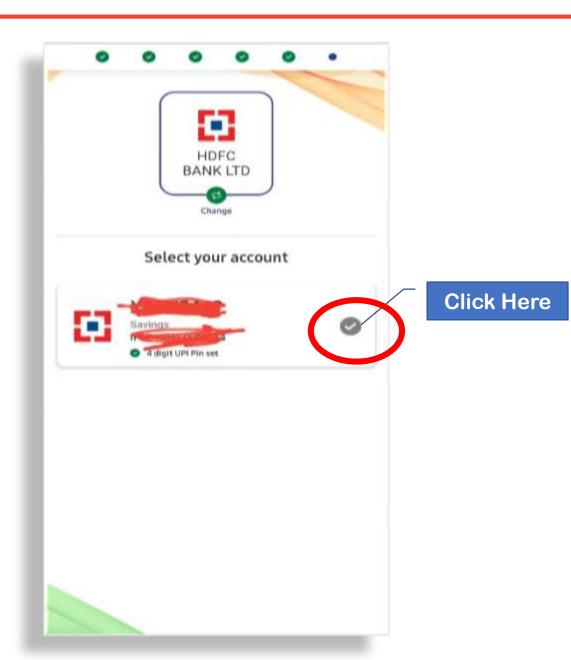
10. Select your Ba


BHARAT INTERFACE FO



12. UPI Id is created







BANK APPS



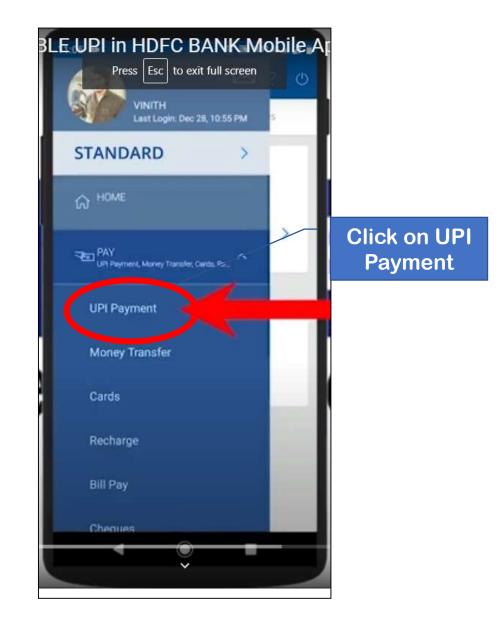
Sakthi Finance Since 1955



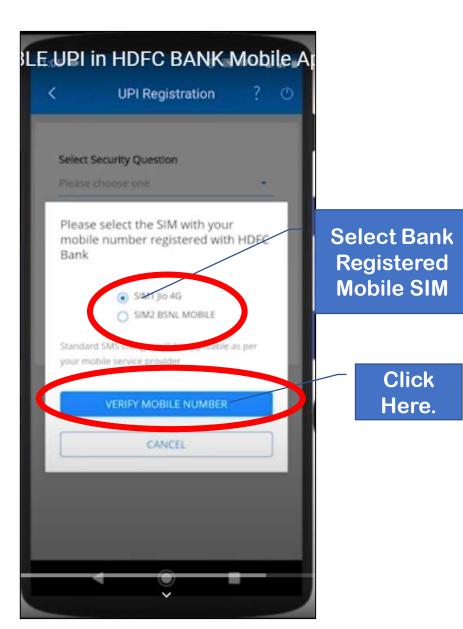
1→ Login to Mobile Banking App; Go to Home Screen (Overview)

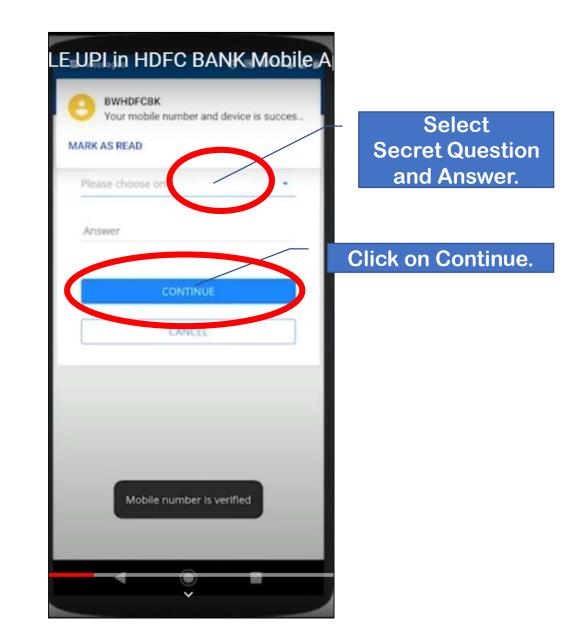
81 4	E LIPI in HDFC BANK Mobil		
F	Se Se	elect Menu	
E	Overview	Favourites	
ľ	Have		
	₹ 35,202.41		
	Savings Account		
	₹ 35,202.41	>	
	ADD BILLE		
l			
L			
		-	
	~		

$2 \rightarrow$ Go to PAY, then click on UPI Payment

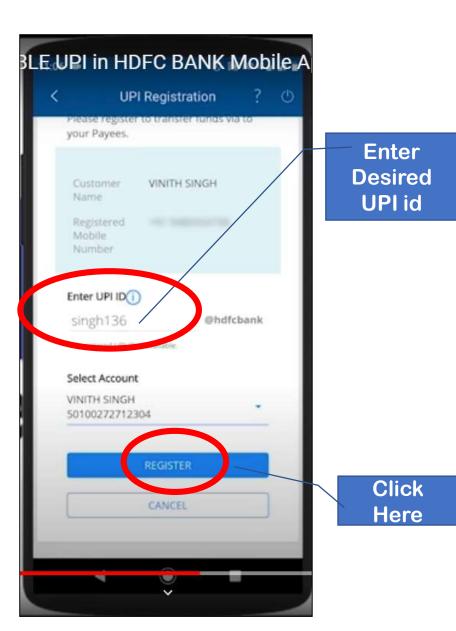


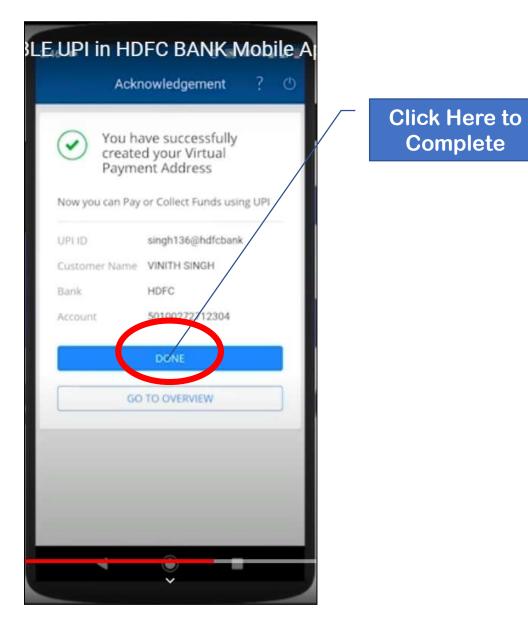
4→Answer Secret Question and Click on Continue.





HDFC BANK

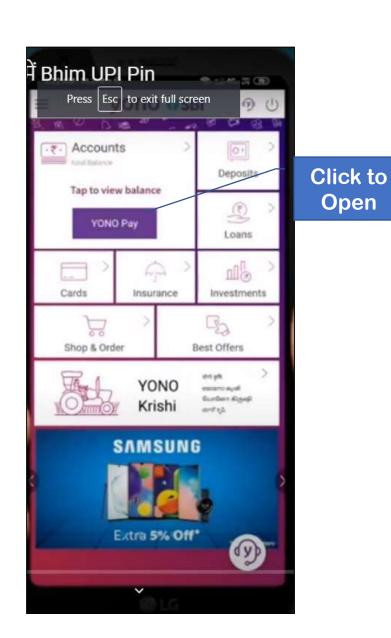


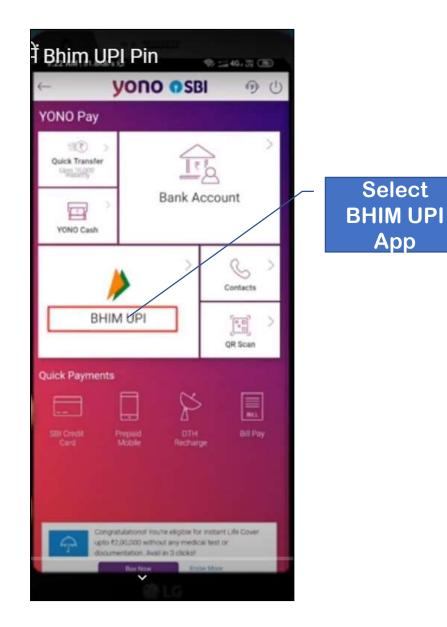


BANK APPS

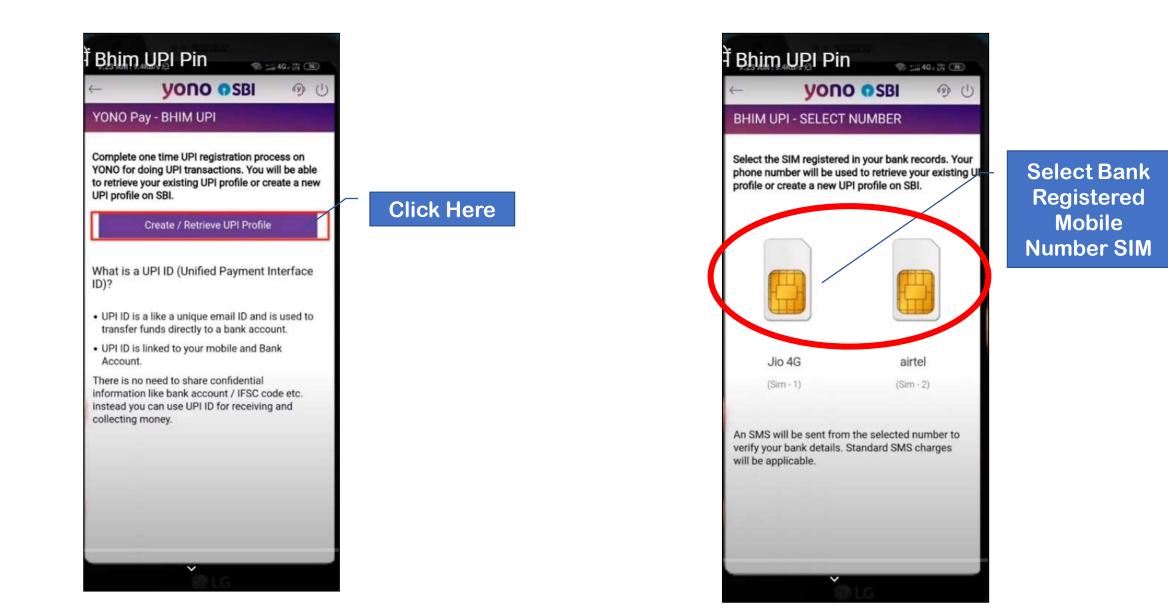


Sakthi Finance Since 1955

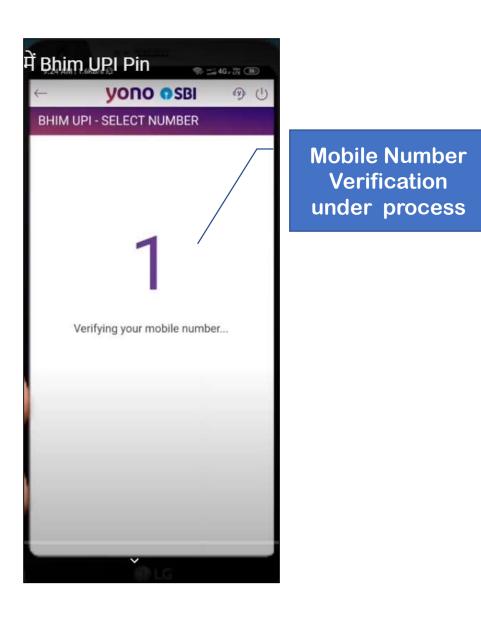


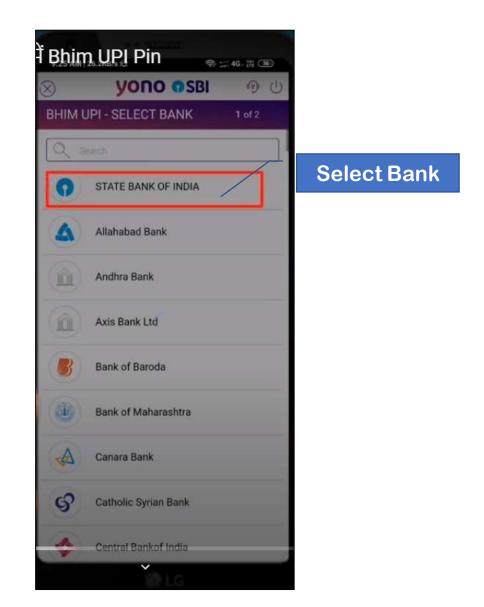


• SBI

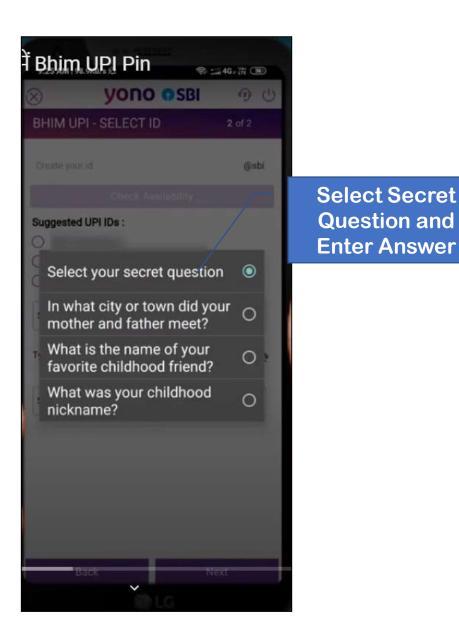








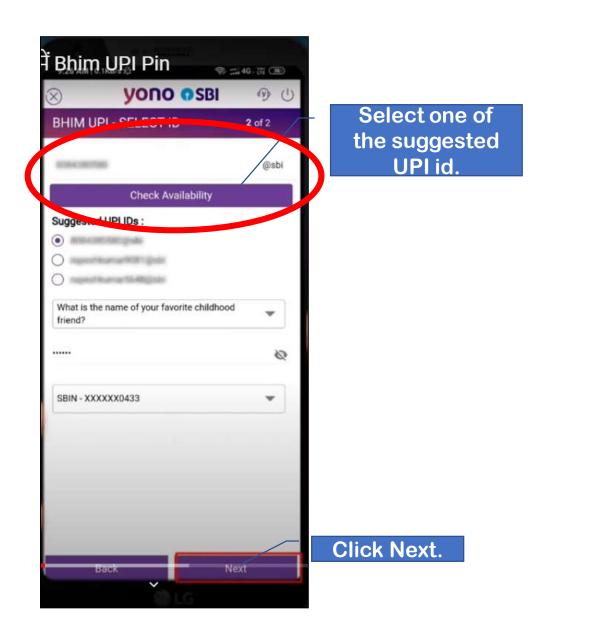


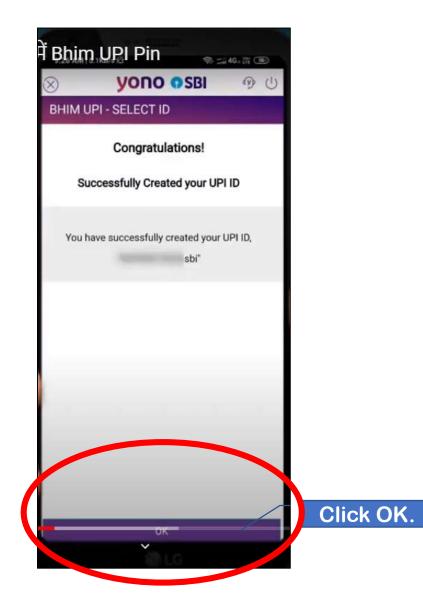


À Bhim UPI Pin ◎ ## 46. 拼 ● **YONO OSBI** (isbi Suggested UPI IDs : Select Primary A/c for UPI ID () SBIN - XXXXXX0433 0 Select Primary A/c for UPI ID V

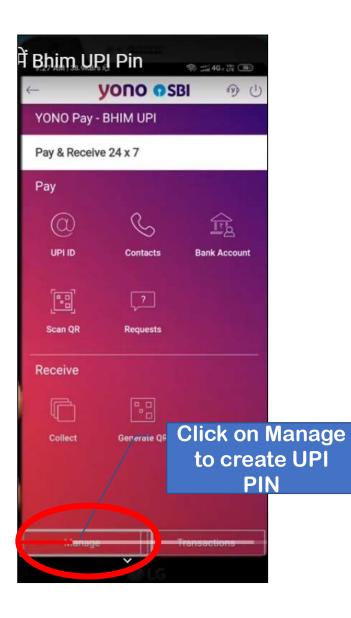
Select Primary Bank Account

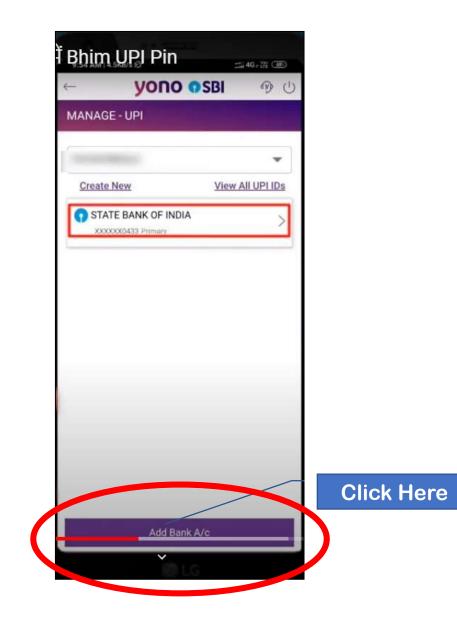




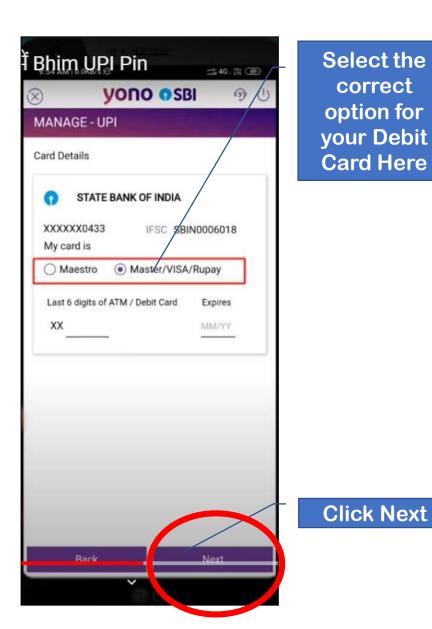








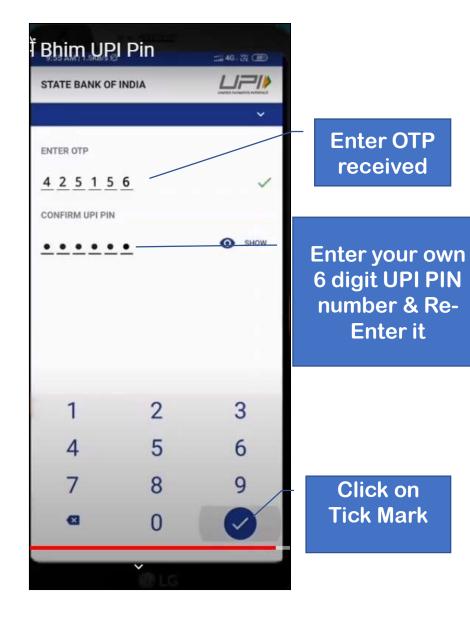


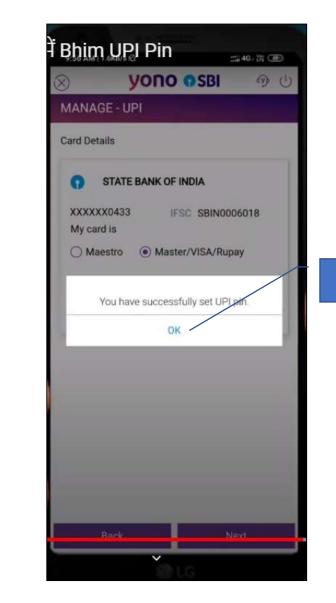




Enter last 6 digits of your Debit Card and its Expiry Date

Click Next





Click OK

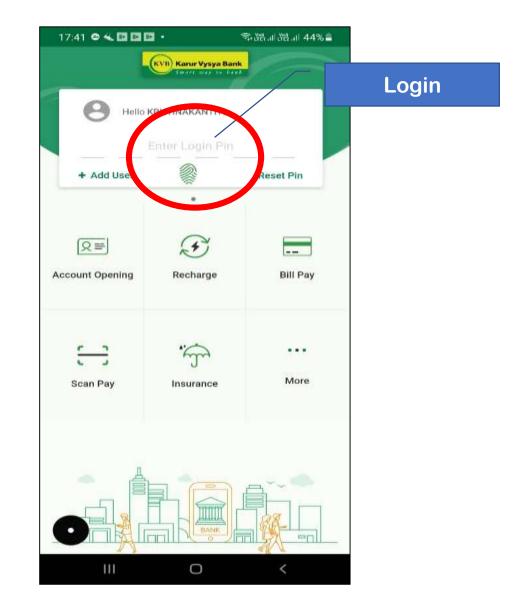
BANK APPS



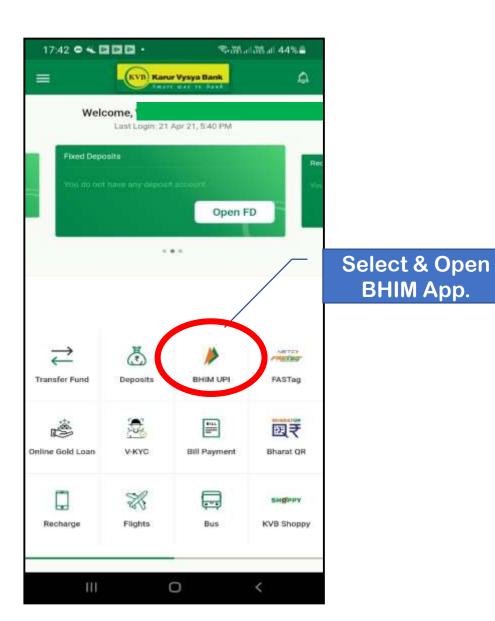
Sakthi Finance Since 1955

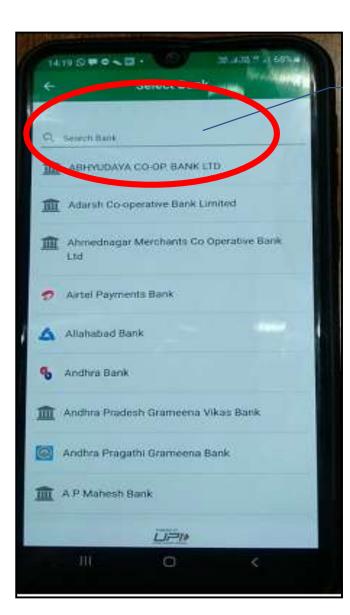








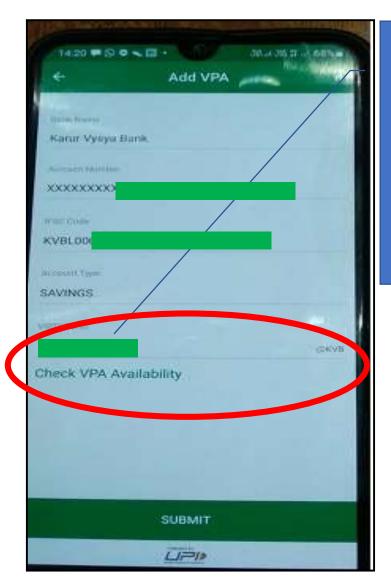




Select Bank

6→ If UPI Id is available, Tick Mark will appear





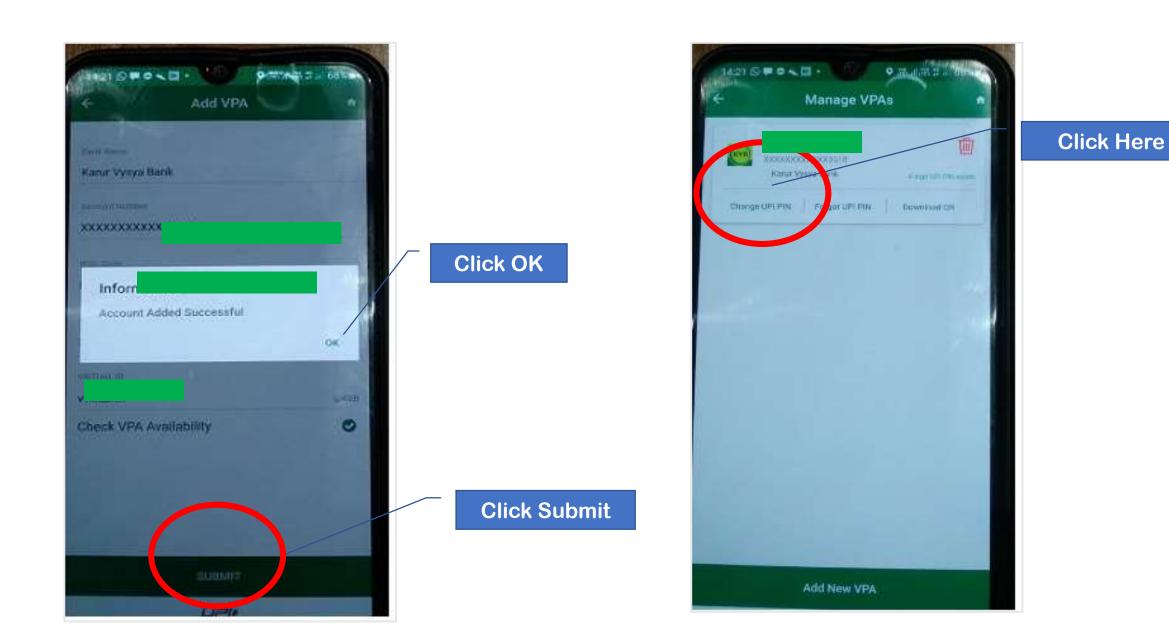
Enter Desired UPI id (can be initials or mobile number or any combination, and then check its availability

Karur Vysys	Bank		
KVBLOOD			
Arrest Sport			
SAVINGS			Tick will
and a		1000	appear.
Check VPA	Availability	6	
			- Click

7→UPI Id will be linked to your bank account.

8→Change UPI PIN.





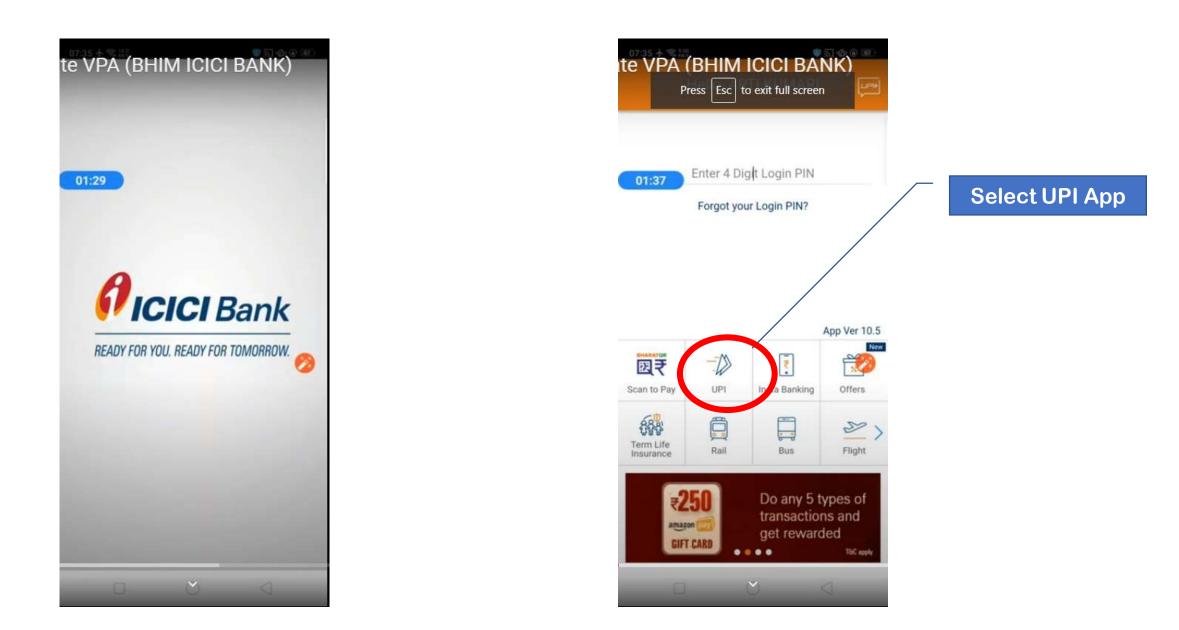
BANK APPS



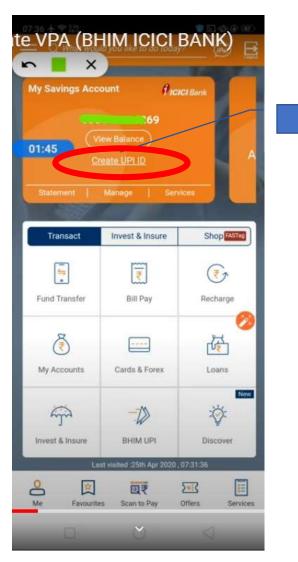


2→Open ICICI Mobile Banking App, Login, then Select UPI

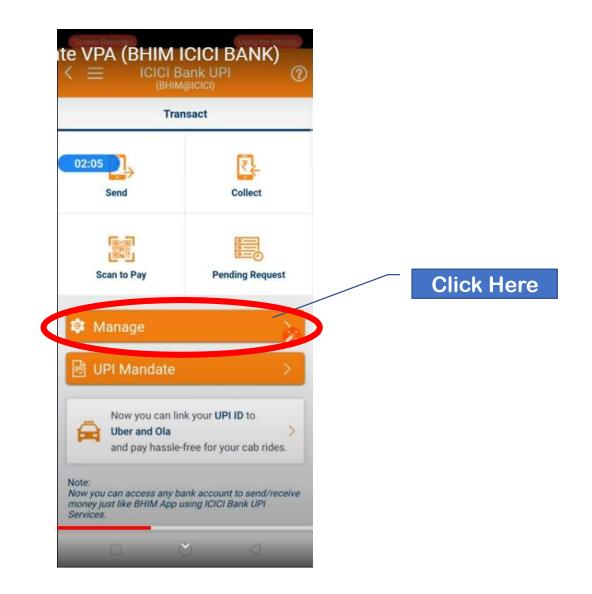


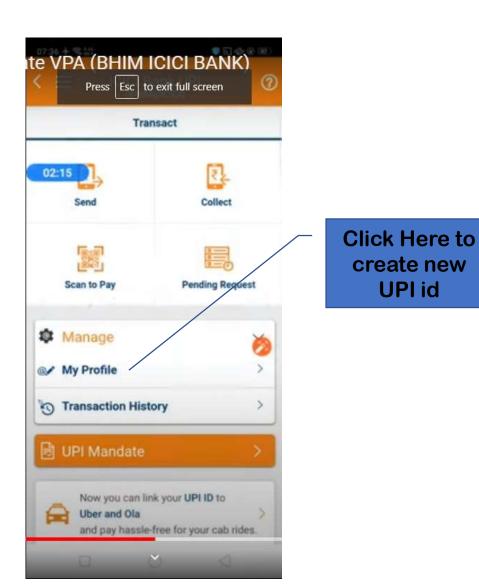


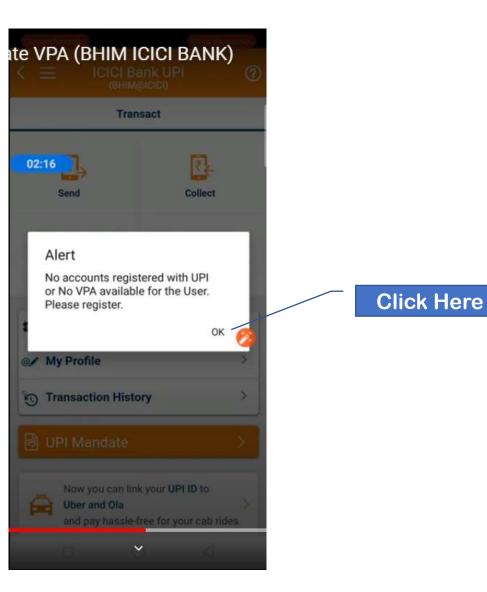




Click here







ficici Bank

X

Create New VPA

Select your VPA

Suggested VPA

568797796@icici

GIF

3

?123 . 😳

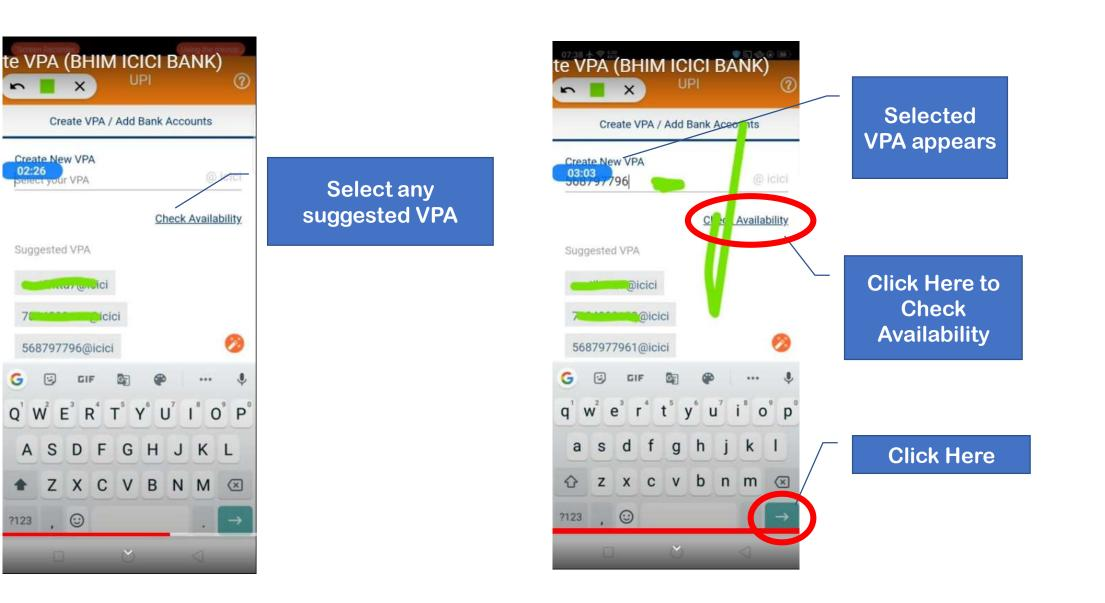
02:26

G

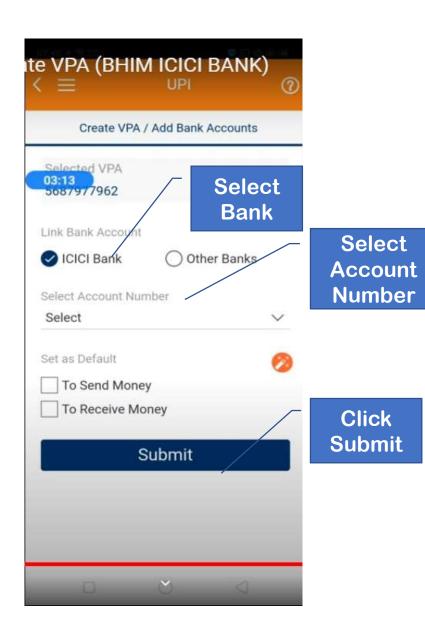
*

5

Ficici Bank









PAYMENT Apps



Sakthi Finance Since 1955

Sakthi Finance Ltd. Registered Office: 62, Dr. Nanjappa Road, Coimbatore-641 018 Phone : (0422) 2231471 – 474, 4236200

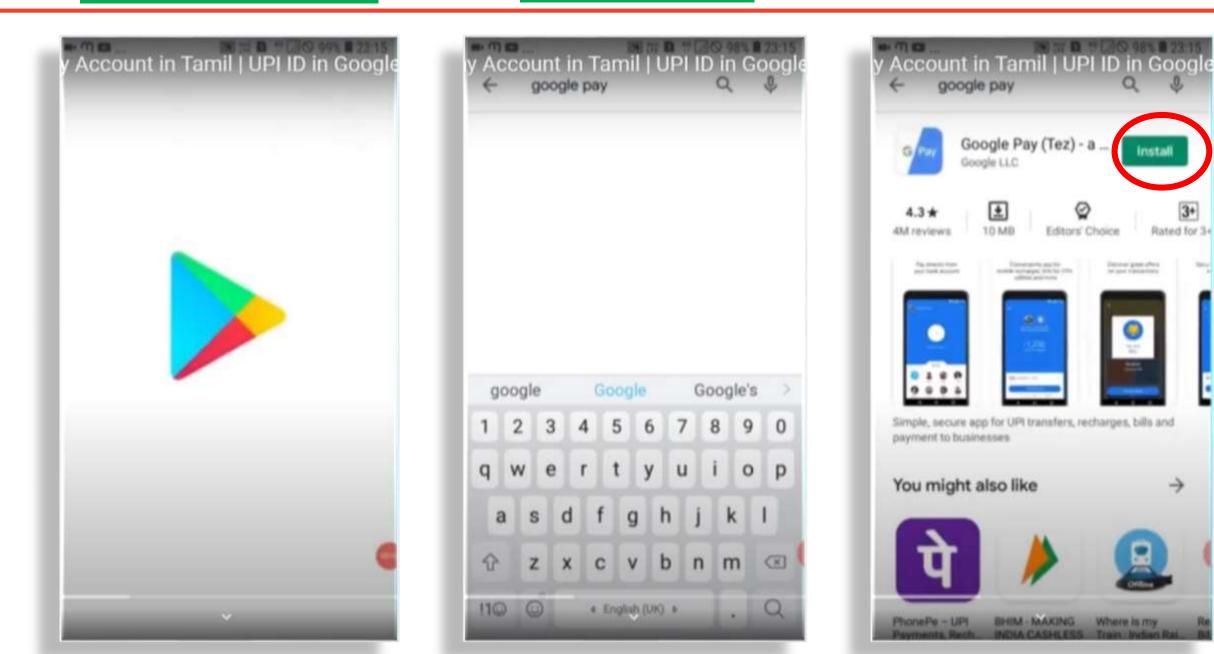
1. Open Google Play Store

2. Type 'Google Pay'





3+



4. Click on Open

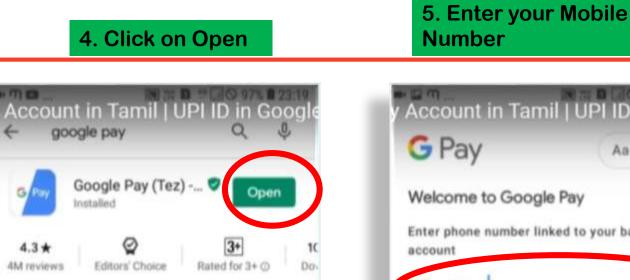
301 +

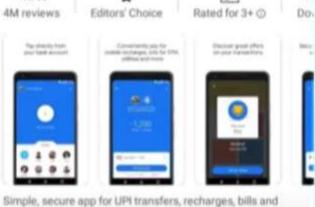
4.3 *

google pay

Installed

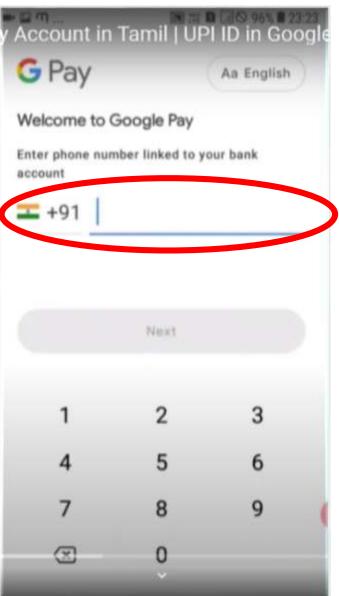
Q

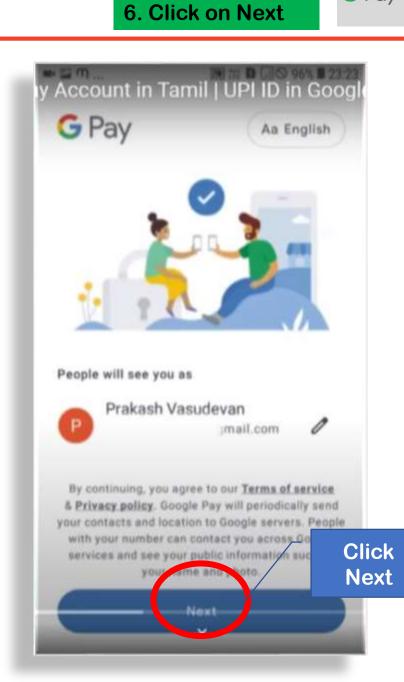




payment to businesses

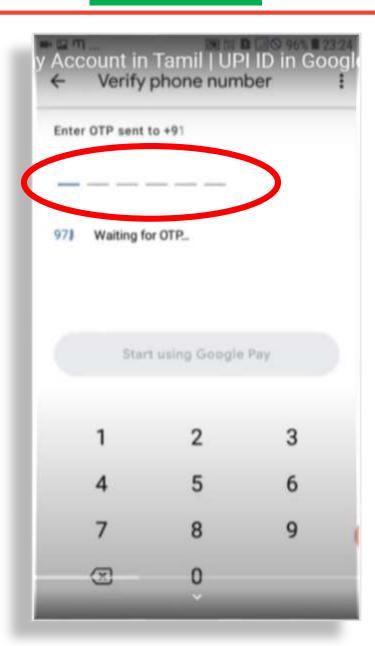


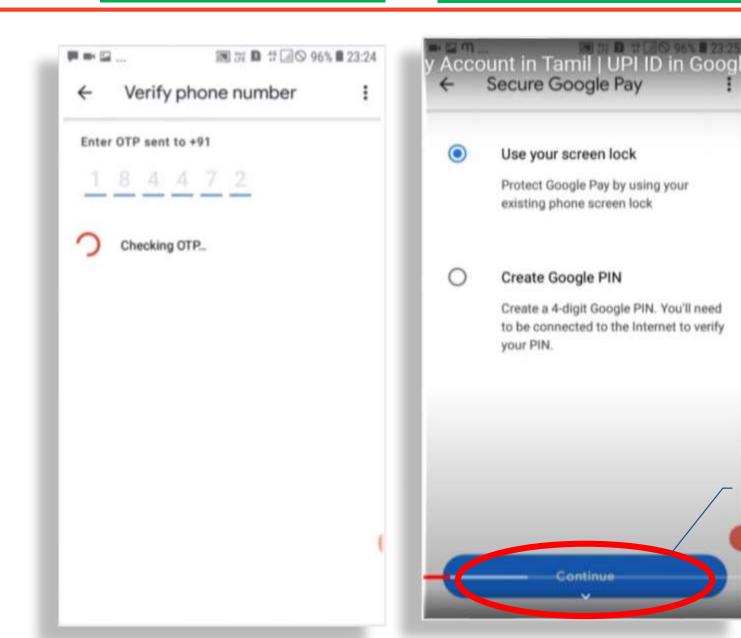




G Pay-

7.Enter OTP





Click

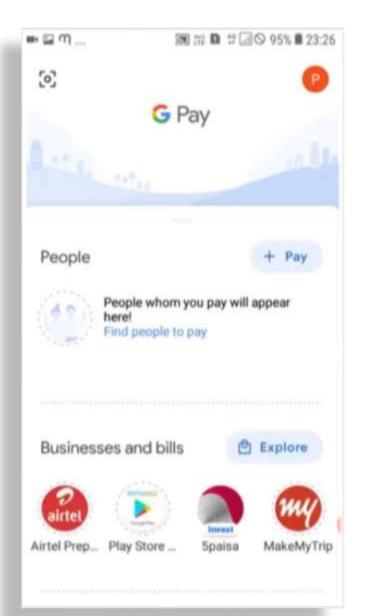
Continue

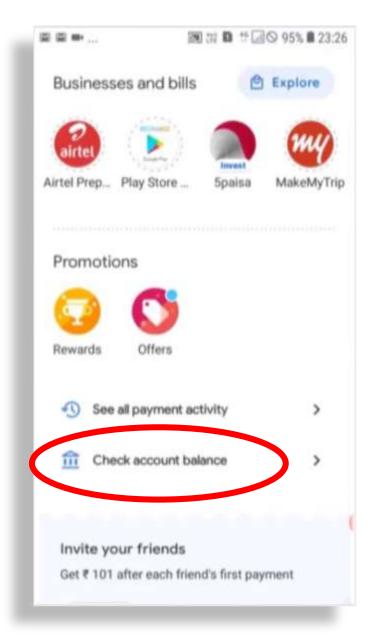
G Pay-

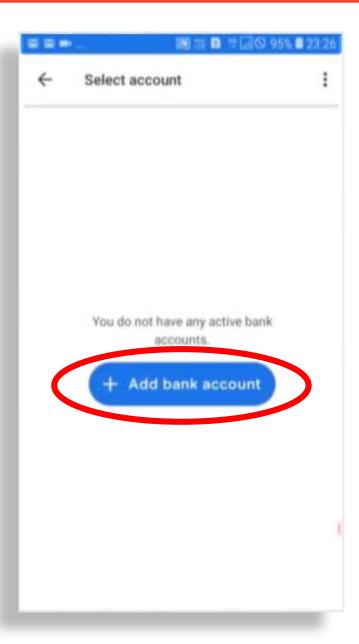
10. Scroll Down

12. Add Bank Account








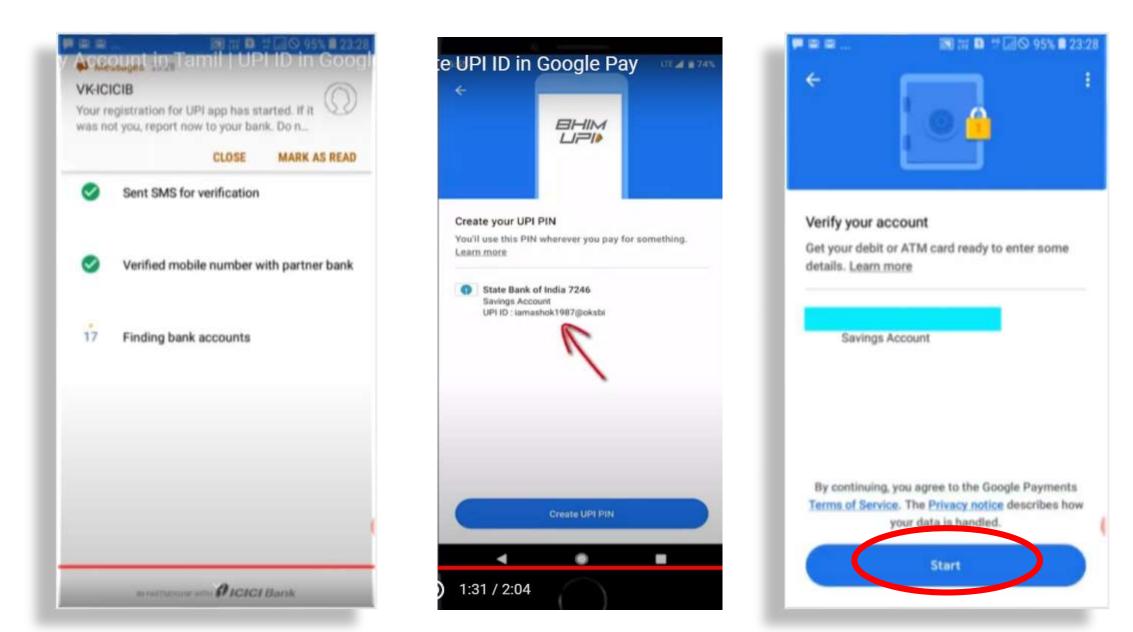


13. Select Bank

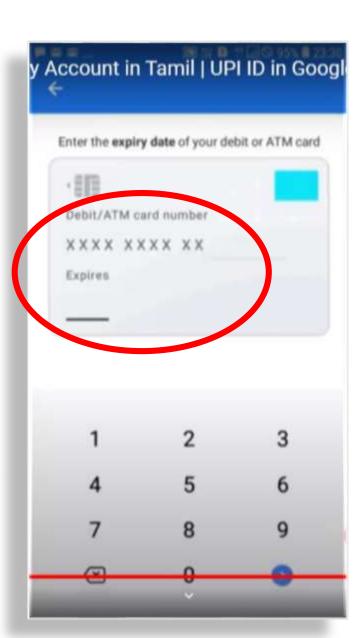


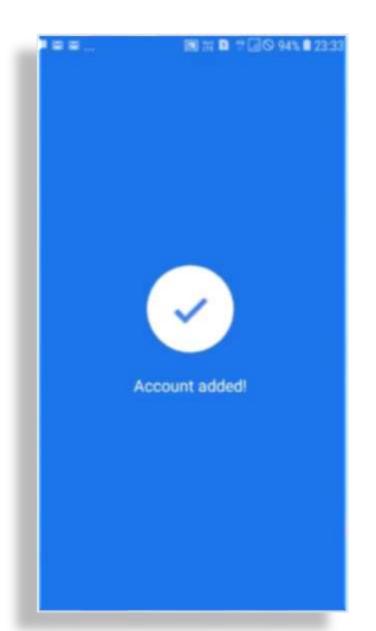
12 21 ** .	📾 🛪 🖬 🛱 🗔 🛇 95% 🛢	23:27
4		1
Find	accounts	
		*
		A
	IDFC Bank	В
		C
		D
命	India Post Payment Bank	E
	induit con rayment south	F
		G
	to dive Bank	н
6	Indian Bank	1
		J
		K
60	Indian Overseas Bank	L
		M
		N
6	Indusind Bank	p
		9
		R
命	J&K Grameen Bank	S
	Jan Granden bank	T
		U
-		V
金	Jalgaon Janata Sahkari Bank Ltd Jal	W
		х
0		Υ
一	Jammu & Kashmir Bank	Z

= =	(in the second s	☑ ◎ 95% ■ 23:2
Find accourt		
_		
Find		Bank
	linked to +9	
Check that:		
	r is linked to yo	ur bank
- its SIM is c	on this device	
Use a differen	nt number	
We need to se	nd an SMS from yo	our phone
to verify your i	number with your b	ank.
Standard oper	ator charges apply	
	Cancel	OK
fi Jalgaon	Janata Sahkari Bar	NK Ltd Jal. V
		X LID SHILL W
ammu &	Kashmir Bank	
	Constant of the second	









:

:

:

:



- HDFC MOBILE BANKING APP REGISTRATION
- ٠
- KVB MOBILE BANKING APP REGISTRATION ٠
- ICICI BANK MOBILE BANKNG APP REGISTRATION ٠
- ٠
- SBI YONO MOBILE BANKING APP REGISTRATION •
- ٠

٠

- GOOGLE PAY APP REGISTRATION ٠
- ٠
- HOW TO OPEN UPI ID IN GOOGLE PAY
- ٠

٠

٠

- HOW TO REGISTER PHONE PAY APP
 - :
- HOW TO REGISTER AXIS MOBILE BANKING

- https://youtu.be/GndR6TVgAo8
- https://youtu.be/DKwHz72Hyws
- https://youtu.be/ ykrgrEY19k
- https://youtu.be/bBaN9QGqWHk
- https://youtu.be/GmEb9nRznUE
 - https://youtu.be/A2xRepJ1QyE
- https://youtu.be/aDwER3q-xSk
- https://youtu.be/4K1cjWWINI0

Sr. No.	Name of the Bank	UPI Apps live on IPO	Handle
1	BANK OF BARODA	BHIM Baroda Pay (only Android)	@BARODAMPAY
2	RBL BANK	BHIM RBL Pay (Android & iOS)	@rbl
3	BHARATH INTERFACE FOR MONEY	BHIM (android & iOS)	@upi
4		BHIM ALLBANK UPI (only Android)	@allbank
5	AXIS BANK	BHIM Axis Pay (only android)	@axisbank
6	INDUS IND BANK	BHIM IndusPay (only Android)	@indus
7	FEDERAL BANK	BHIM Lotza UPI (only Android)	@federal
8	STATE BANK OF INDIA	BHIM SBIPay (only android)	@sbi
9	YES BANK	BHIM YES PAY (only Android)	@yesbank
10	CITI BANK	Citi Mobile (android & iOS)	@citi & @citigold
11	DBS BANK	DigiBank - DBS (Android & iOS)	@dbs
12	GOOGLE PAY	Google Pay (android & iOS)	@okhdfcbank, @okaxis , @oksbi, @okicici
13	HSBC BANK	HSBC Simply Pay (android & iOS)	@hsbc
14	ICICI BANK	iMobile by ICICI Bank (android users)	@icici
15	KOTAK MAHINDRA BANK	Kotak Mobile Banking App (Android)	@kotak
16	PHONE PAY APP	Phone-Pe (android & iOS)	@ybl
17	SOUTH INDIAN BANK	SIB Mirror+ (only Android)	@sib

Sakthi Finance

FIND PURPOSE. SAKTHI WILL FOLLOW.



Thank You .